1. Product overview Thank you for choosing EDIFIER! For correct operations, please carefully read this manual before use. Note:

EDIFIER®

MS50A

User manual

WIRELESS SPEAKER

wireless technologies. The core application is online streaming media playback based on Amazon Alexa (Work with Alexa). After registering this speaker to Amazon Alexa with an Amazon account, you will be able to use streaming services such as Spotify, Amazon Music, Pandora, etc. The speaker can be controlled in Alexa App as well as using interactive voice devices such as Echo.

to time without prior notice.

two speakers to a stereo group. • The MS50A is compatible with Apple AirPlay. • This speaker can be connected to phones, PC, etc. for wireless playback via Bluetooth. You can refer to the Quickstart Guide (included in the box) to set up and enjoy your music right away.

With Alexa, you can create your personal playlist, control play/

pause, build a multi-room system with other devices, and build

• Information contained herein may be subject to change from time

MS50A is an active speaker using both Wi-Fi and Bluetooth

EDIFIER®

2. What's in the box Open the box and ensure the following items are included:

Quickstart guide

Speaker

Button controls:

1 Mode switch:

(2) Previous track

Press and hold for 6s:

(3) Next track

4 Pause/play

Note: Please use the power cable included in the box. 3. Operation

(5) Power on/off / mute

Press: mute/unmute

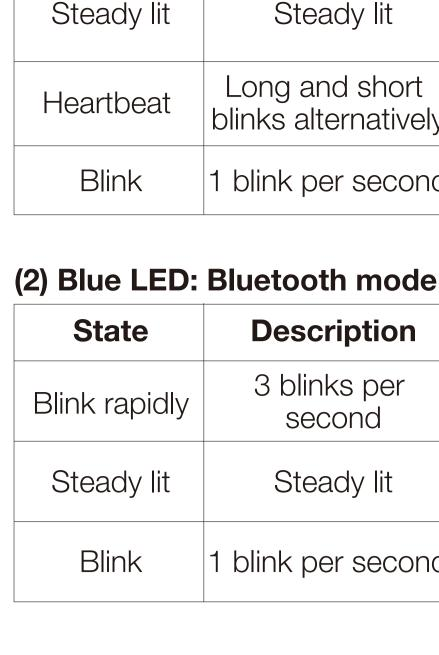
Power cable

Press and hold for 3s: Press and hold for 1.5s: Wi-Fi connection power on/off (6) Slide counter-clockwise: (Wi-Fi mode) Bluetooth pairing volume down (Bluetooth mode) 7 Slide clockwise: volume up

Press: audio mode switch

restore to factory settings **Indicators:**





State

Blink rapidly

Brightness of indicators

(1) White LED: Wi-Fi mode

Description

3 blinks per

second

Blue and white

LED lit and off

alternately

and rapidly

(1) Unconnected to network: low brightness;

2. When powered on for the first time, this speaker will automatically

enter Wi-Fi connection mode (white LED blinking rapidly). To reset

Wi-Fi connection, press the " *** " button to switch to Wi-Fi mode

(white LED), then press and hold the " · · · " button for 3s to enter

3. Open the Edifier Home App, follow the instructions to add a

5. This speaker can work with alexa, after it is connected to

network, the Edifier Home App will prompt you to register this

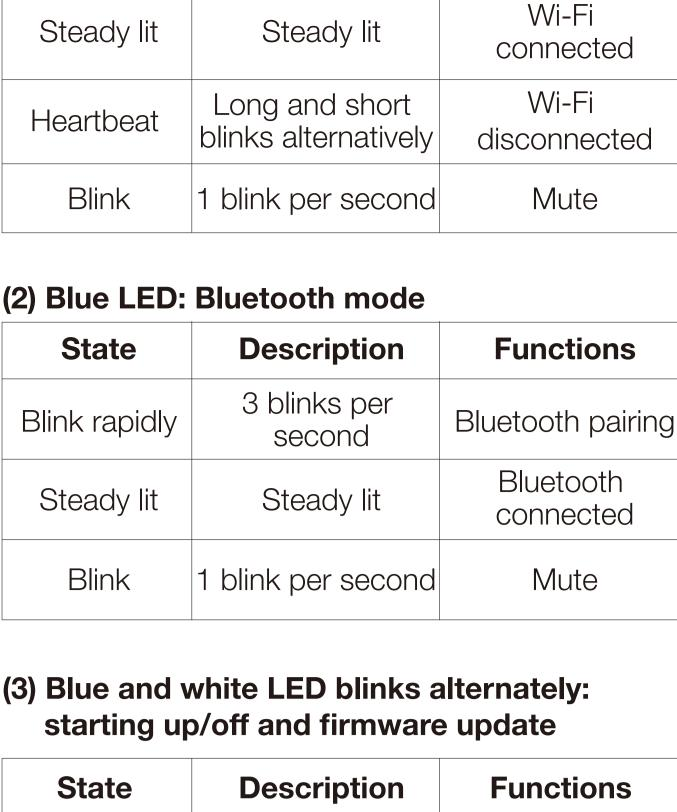
speaker to your Amazon Alexa account, please follow the

device, and connect the speaker to network;

4. Once connected, a steady white LED will be lit;

State

Blink rapidly



Functions

Ready to connect

to a new Wi-Fi

network

starting up / over

the air firmware

update

	(2) Connected to network:
	Day time (7am to 9pm): full brightness
	Night time (9pm to 7am): low brightness
Connection:	
	COPIER COPIER
Wi-Fi connection	
	oad the "Edifier Home" App to a compatible phone the App Store/Google Play Store or from

experience.

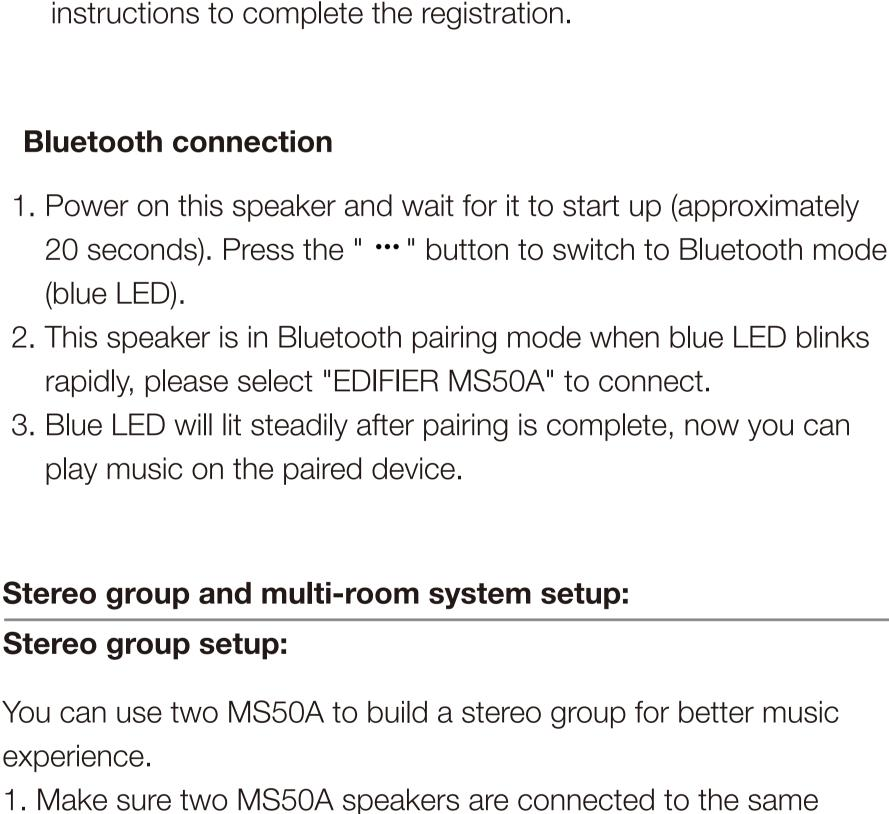
network as your mobile device;

instructions to build a stereo group;

respectively and rename the stereo group.

www.edifier.com;

Wi-Fi connection mode again;



2. To setup stereo group, open the Edifier Home App, tap "Stereo

group" on the home screen and click to add, then follow the

4. To cancel the stereo group, open the Edifier Home App, select the

stereo group you want to cancel, and follow the instructions to

3. Set the two speakers as the left and right channel output

Stereo group and multi-room system setup:

using other interactive voice devices like Echo.

(1) For Amazon Music, Spotify, Pandora, Tuneln, iHeartRadio and

other music services linked to Alexa, after relevant accounts are

linked, you can play through Alexa and control this speaker by

(2) This speaker has passed Spotify Connect certification, and you

(3) This speaker has passed Apple AirPlay 2 certification, and can be

air-played by using iPhone, iPad, iMac and other devices.

For local playback devices, you can connect them to this speaker

(1) Touch panel on this speaker: In Wi-Fi or Bluetooth mode, volume

level can be controlled through the touch panel on this speaker,

(2) Edifier Home App: Click the device already connected to network

Open the Edifier Home App, select the speaker to update, look for the

to the latest firmware when the " • " icon appears. Please see relevant

and enter the playing control interface for volume control;

through Bluetooth for playback, or use Apple AirPlay or Spotify

The volume can be controlled in the following ways:

please see the touch panel control instructions;

System update and restore to factory settings

instructions of the Edifier Home App for details.

Restore to factory settings

firmware version code in the " 22 " interface, and upgrade

Press and hold the " > " button on this speaker for 6s or click

"Restore to factory settings" in the Edifier Home App to restore to

and Amazon account registration information will all be cleared,

factory settings, please note that Wi-Fi connection, Bluetooth pairing

meanwhile, this speaker will return to Wi-Fi mode and the volume will

can select to play on this speaker in the Spotify App;

1. Online steaming media playback

Music playback:

2. Local playback

Volume control:

Connect to play through Wi-Fi.

- cancel the stereo group. Multi-room system setup: After this speaker is registered in the Amazon Alexa, you can add it to a multi-room system through the Alexa App and play music/podcasts/ news on multiple speakers simultaneously. 1. Preparations: Connect this speaker to the same network as the other "work with Alexa" speakers, and ensure they are logged in to the same Amazon Alexa account. 2. Setup: Open the Alexa App, switch to the Device interface, follow the instructions to join the existing multi-room system, or create a new multi-room system. Please see relevant instructions of the Alexa App for details.
- (3) Interactive voice devices: Under the same network, use the interactive voice devices like Echo logging in the same Amazon account to control volume through voice commands.

System update

4. Troubleshooting

Troubleshooting

resume to 50% level.

the " *** " button, then search for "MS50A" again. 4. Turn off the speaker and restart it, then switch to Bluetooth mode and search for "MS50A" again. No sound 1. Check if main power is connected, or if the wall outlet is switched on.

is set correctly on the speaker.

5. Turn off the speaker and restart it.

2. Ensure the speaker is switched to Bluetooth mode.

3. Disconnect from any Bluetooth device by pressing and holding

2. Ensure the audio cables are firmly connected and the input

3. Check if there is a signal output from the audio source.

4. Try to turn up the volume using the volume control.

Cannot find "MS50A" in Bluetooth mode?

1. Check if the speaker is ON.

- 5. Appendix
- Power output: mid-bass+treble: 25W+15W Frequency response: 52Hz-18KHz Audio input: Wi-Fi, Bluetooth Declaration for EU Frequency Band (Bluetooth): 2.402GHz ~ 2.480GHz

5.725GHz ~ 5.85GHz

@Edifierglobal

Model: EDF100008

FCC ID: Z9G-EDF112

Edifier International Limited

IC: 10004A-EDF112

General Post Office

Tel: +852 2522 6989

Fax: +852 2522 1989

www.edifier.com

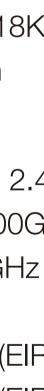
Printed in China

NOTICE:

P.O. Box 6264

Hong Kong

Specifications



@Edifier_Global

© 2021 Edifier International Limited. All rights reserved.

If any difference is found, the actual product prevails.

For the need of technical improvement and system upgrade, information

contained herein may be subject to change from time to time without prior notice.

Products of EDIFIER will be customized for different applications. Pictures and

illustrations shown on this manual may be slightly different from actual product.

@Edifier_Global





Frequency Band (5G): 5.15GHz ~ 5.35GHz, 5.47GHz ~ 5.725GHz, RF Power output: ≤20 dBm (EIRP) (5.725GHz~5.850GHz excluded) RF Power output: ≤14 dBm (EIRP) (5.725GHz~5.850GHz) edifier.com/support